

# **Liquid Level Control Relay**

# LLF/D/A/O/C

# **Specifications**

## **Electrical**

Input Supply Voltage:
12 or 24 VAC, 20%
120 or 240 VAC, 20%
Frequency: 50/60Hz
Power Consumption: 2VA
Sensitivity Range: 5K to 100KΩ
Pick-Up/Drop-Out Delay: .5 Sec. Fixed

Max. Probe Voltage: 16 Volts AC

Output Rating @ 25°C:

10 Amps @ 120VAC

5 Amps @ 250VAC, 30VDC

300W (D.C.), 1600VA (A.C.) Max. switching power (resistive)

100,000 Full Load Electrical Cycles

20,000,000 Mechanical Cycles

### **Indicators**

2 Input Status LEDs: Closed Connection On 1 Relay Status LED

## **Physical**

Mounting: Plug -In Termination: 8 Pin Octal Packaging: Dust Cover

Weight: 9 Oz.

# **Ambient Temperatures**

Operating: 0°C to 40°C Storage: -40°C to 85°C

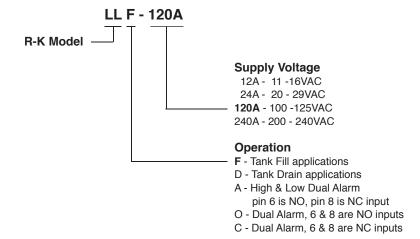
# CINCINNATI, OHIO OUTPUT CONTACTS 7A, 120VAC SA, 240VAC O O D INDUT VOLTAGE

# Conductive Level Sense

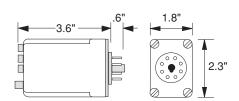
- 5K to 100KΩ Sensitivity
- 10 Amp Contacts
- Noise Filter
- Nusance Delay
- · Low AC Sense Voltage
- Input Status Indicators



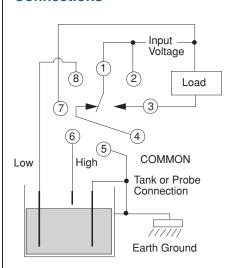
# **Ordering Information**



# **Dimensions**



# **Connections**



# **Operation**

## Liquid Level Sensing

The LL F/D/A/O/C senses conductive non-hazardous fluids with low voltage contact probes. Internal logic circuitry controls the relay latching for tank Fill or Drain operations. Three diagnostic LEDs indicate the input and output relay states. The sensitivity is adjustable to control effects of liquid wiskers from the level probes. The Alarm version operates as a Dual High and Low Level Alarm or it may be operated as either a High or Low Alarm. A delay timer reduces wave effects.

